Welcome Back!

Aspiring Leaders' Institute

Follow-up #1

Increasing Student Achievement Through Instructional Leadership

> Maryland State Department of Education Division of Academic Policy and Innovation

Review of the Summer Institute

Summer, 2016

What does it take to be an effective leader?

- Leaderless Group Activity sharing of articles
- Leadership is Learned brainstorming lessons you have learned from administrators with whom you have worked
- Professional Standards for Educational Leaders introduction

Delving into the Standards

- Groups assigned a Standard and became familiar with the Elements in Practice
- If the Standard is present in your school, what does it look like?
- If the Standard is weak or not present, what could it look like?
- Chart and rotate

Self - Assessment

- Completed Attachment B from the Professional Standards for Educational Leaders
- Were to have your principal /supervisor complete Attachment C

Professional Growth Activity

- Building Leadership Capacity
- Mutually identified need /area from Professional Standards, based on discussion with principal
- Leadership Activity Summary Sheet
- Leadership Activity Principal Feedback

Garden Activity

- The Garden is a Metaphor for School Culture
- How might this activity be used with leadership teams, school improvement teams, parent groups, etc.

The Principal as Culture Shaper

- Culture is going to happen...the question is: Are you going to take an active role in shaping it?
- Schools are just bricks and mortar. Leadership by the administration and teachers make it so much more.

On Common Ground

- Jonathan Saphier
- Masters of Motivation
 - **♦** Effort-Based Ability
 - Jigsaw activity

Assessing Your School Culture

- *"Student Learning Grows in Professional Learning Communities"
- 12 Norms of a Healthy School Culture
- Survey with coding dots
- **⋄** Possible use of the 12 Norms tool

Ideal School Walk

- Visualization technique
- *"Visited" various areas of your ideal school
- Charted responses and
- Discussed how you might, in your current role, influence the journey toward the ideal in your schools

Leadership Activity Review

- Work in groups.
- Use your Framework and Leadership Activity.
- Designate a timekeeper for your group.
- Allow up to 5 minutes for each person to report on their activity and to state one key thing they learned in the course of completing the process.
- Allow up to 3 minutes for questions after each person presents.
- Designate one person in your group to share the results of their activity. (2 minutes per report will be allotted for the share-out.)

Purposeful Observation of Instruction to Increase Student Achievement

Maryland State Department of Education
Division of Academic Policy
and Innovation

Sandra Josloff

Professional Standards for Educational Leaders

Standard #4 Effective educational leaders develop and support intellectually rigorous and coherent systems of curriculum, instruction, and assessment to promote each student's academic success and well-being.

ELEMENTS IN PRACTICE An effective educational leader is able to:

- 4.1 Implement coherent systems of curriculum, instruction, and assessment that promote the mission, vision, and core values of the school, embody high expectations for student learning, align with academic standards, and are culturally responsive.
- 4.2 Align and focus systems of curriculum, instruction, and assessment within and across grade levels to promote student academic success, love of learning, the identities and habits of learners, and healthy sense of self.
- 4.3 Promote instructional practice that is consistent with knowledge of child learning and development, effective pedagogy, and the needs of each student.

ELEMENTS IN PRACTICEAn effective educational leader is able to:

- 4.4 Ensure instructional practice that is intellectually challenging, authentic to student experiences, recognizes student strengths, and is differentiate.
- 4.5 Promote the effective use of technology in the service of teaching and learning.
- 4.6 Employ valid assessments that are consistent with knowledge of child learning and development and technical standards of measurement.
- 4.7 Use assessment data appropriately and within technical limitations to monitor student progress and improve instruction.

Objectives

Participants will:

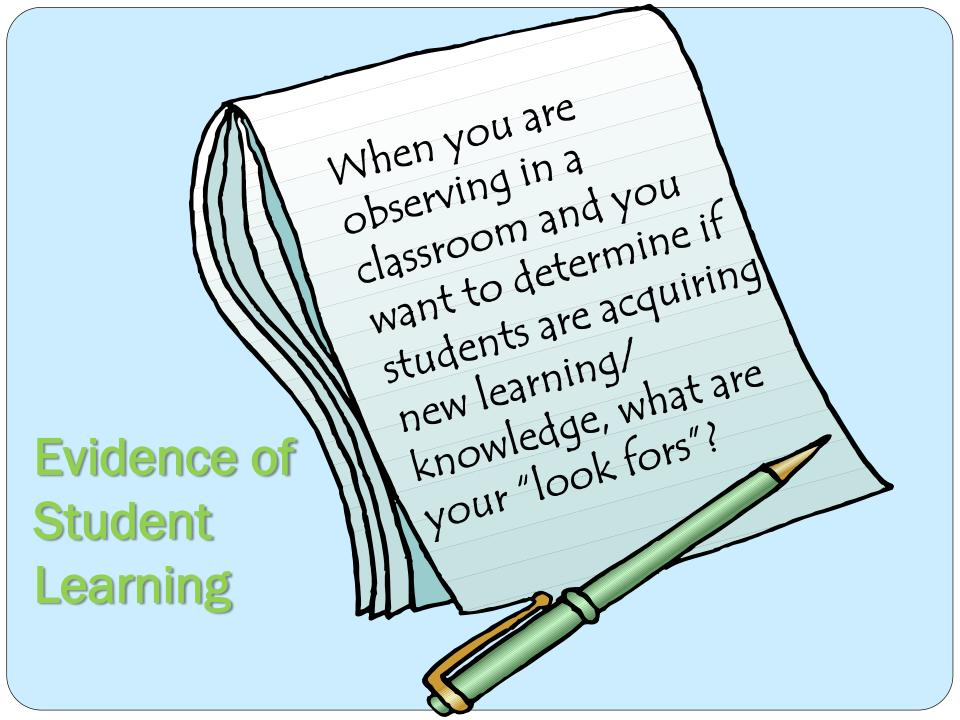
- 1. Analyze classroom instruction with a focus on student learning behaviors;
- 2. Evaluate the effectiveness of instruction based on evidence of student learning; and
- 3. Communicate through specific feedback the cause and effect relationship between teacher behaviors and student learning.

Foundations for Student Learning

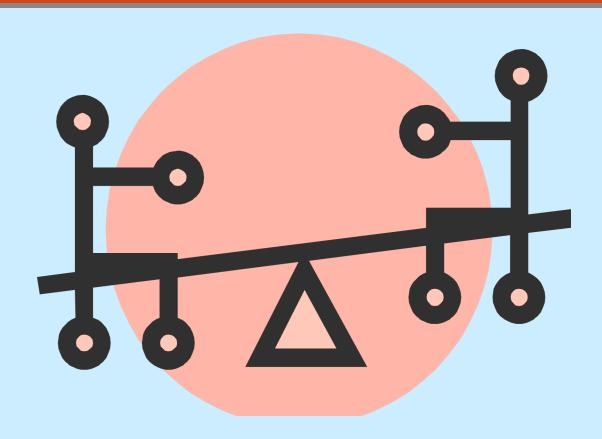
- Read the salmon resource sheet silently.
- Place a "P" next to 3 4 priorities in your school for this year.
- Place a star next to 1 or 2 priorities that you look for in your classroom observation process.

Foundations for Student Learning

•Discuss your priorities and what you are doing, or will do, to accomplish them



Focus Questions for Principals During the Observation



Shifting the Observation Process


To...Focusing on the <u>relationship</u> between teacher behaviors and student achievement

From...Focusing primarily on teacher behaviors



Read the article, "Five Strategies Principals Can Use to Give Effective Feedback to Teachers."





Collaborative Conversation Strategy

Vague Feedback:

Your pacing of the lesson was too fast.

Specific Feedback: The text was complex and engaging for the students yet your explicit instruction at the beginning of the lesson was very fast, students did not have adequate time to ask pertinent questions. Three students continued to raise their hands for clarification, but you did not see them. This directly impacted their ability to complete the next activity successfully.

Clear Guidance

"I would like you to work on slowing the pace at the beginning of the lesson to allow time for students to process new learning and ask clarifying questions. Circulating around the room will give you the opportunity to see and hear what students are writing and saying and will also allow you to notice if a student is raising his/her hand."

Does the oral and written feedback...

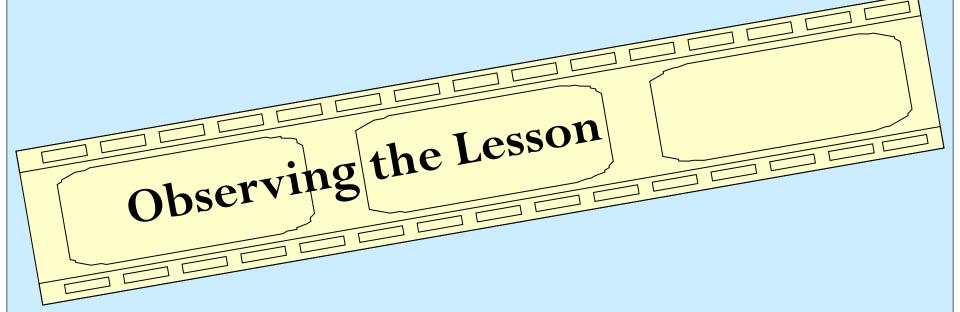
include specific descriptions of the behaviors observed?

show a clear cause and effect connection between teacher behaviors and student learning behaviors?

contain guidance for the teacher?

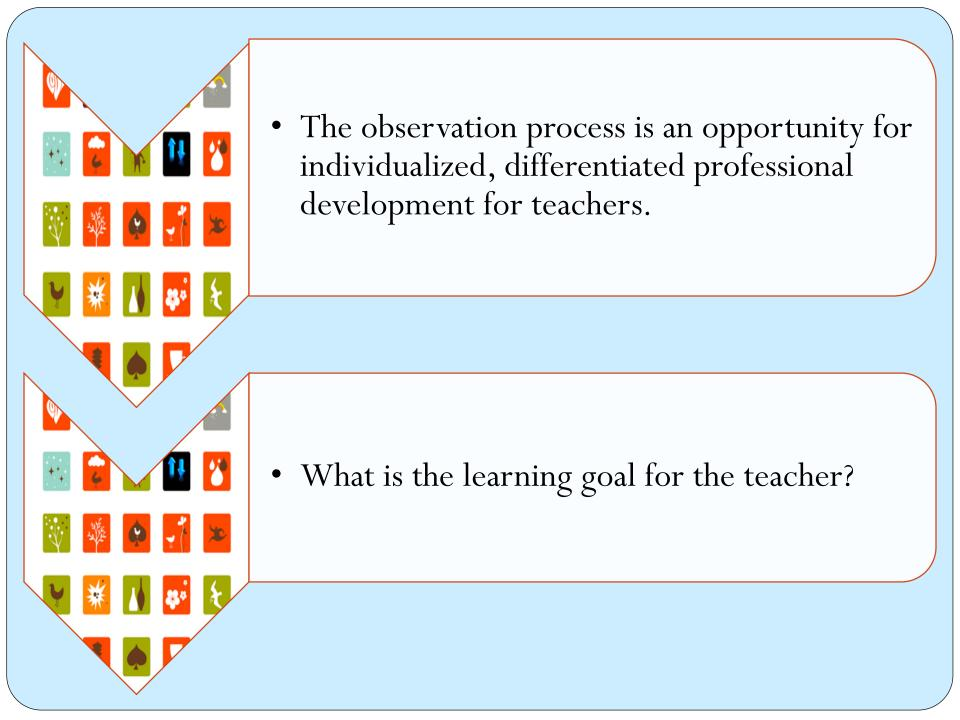
have a tone that promotes continuous learning?

Lights...Camera...Action!



Purposeful Observation of Instruction to Increase Student Achievement

What are the student learning behaviors I expect to observe?	What are the teacher behaviors I observed?	What are the student learning behaviors I observed?





Directions:

Create feedback based on the learning goal you chose for the teacher.

Feedback should include the following:

- Specific descriptions of the behaviors observed
- Clear cause and effect connection between teacher behaviors and student learning behaviors
- Contain guidance for the teacher
- Have a tone that promotes continuous learning

Does the oral and written feedback...

include specific descriptions of the behaviors observed?

show a clear
cause and effect
connection
between teacher
behaviors and
student learning
behaviors?

contain guidance for the teacher?

have a tone that promotes continuous learning?

Observation Report

- Label teacher behaviors
- Label student behaviors
- Connect the student and teacher behaviors
- Rewrite a feedback statement



How could the observation process (before, during, and after) become a professional growth experience for the principal/assistant principal as well as the teacher?

Professional Standards for Educational Leaders

Standard #4 Effective educational leaders develop and support intellectually rigorous and coherent systems of curriculum, instruction, and assessment to promote each student's academic success and well-being.

ELEMENTS IN PRACTICE An effective educational leader is able to:

- 4.1 Implement coherent systems of curriculum, instruction, and assessment that promote the mission, vision, and core values of the school, embody high expectations for student learning, align with academic standards, and are culturally responsive.
- 4.2 Align and focus systems of curriculum, instruction, and assessment within and across grade levels to promote student academic success, love of learning, the identities and habits of learners, and healthy sense of self.
- 4.3 Promote instructional practice that is consistent with knowledge of child learning and development, effective pedagogy, and the needs of each student.

ELEMENTS IN PRACTICEAn effective educational leader is able to:

- 4.4 Ensure instructional practice that is intellectually challenging, authentic to student experiences, recognizes student strengths, and is differentiate.
- 4.5 Promote the effective use of technology in the service of teaching and learning.
- 4.6 Employ valid assessments that are consistent with knowledge of child learning and development and technical standards of measurement.
- 4.7 Use assessment data appropriately and within technical limitations to monitor student progress and improve instruction.

Purposeful Observation of Instruction to Increase Student Achievement

Maryland State Department of Education Division of Academic Policy and Innovation

Next Time...