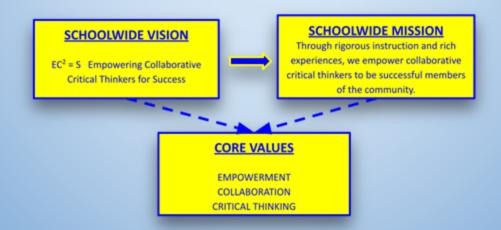




International High School at Langley Park

5150 Annapolis Road Bladensburg, MD, 20710 (301) 702-3910 https://schools.pgcps.org/ihslangleypark/

Principal Dr. Eunice Humphrey



The Internationals Network



Internationals Essential Practices at IHSLP

Backward-designed units that
build up to a mastery project
with focused and embedded
language instruction throughout

Instructional Approach

Focus on collaborative classroom routines and frequent use of thinking and writing structures/scaffolds to support linguistic & academic heterogeneity

Focus on literacy and reading comprehension

Skills-based feedback. Studentfacing materials designed to encourage students to "level-up" Structure & Programming

Scheduling:

- Grad. credit-bearing courses for all students beginning in 9th grade
- Mixed WIDA levels & looped 9/10 students in some subjects
- AP classes
- Daily advisory

Interdisciplinary teams collaborate weekly with SSO on student support

College & Post-Secondary planning handled in partnership between school counselor and "success coach"

Staffing & Ongoing Learning

Content team meet weekly and engage in PDSA lesson study cycles

12 month staff allows for intensive summer PD

Shared leadership:

- Strategic plan/goals developed with staff
- Departments develop goals
- Admin coach department leads
- Teams/committees pilot and explain (e.g. Reading Plus)
- SLIFE working group

Asset & Community Based
Culture

Student cohorts of 25 establish community, safety and stability for lower house students

Advisory - Every student has a success coach that follows them from grad 9 - 12. Group meets daily

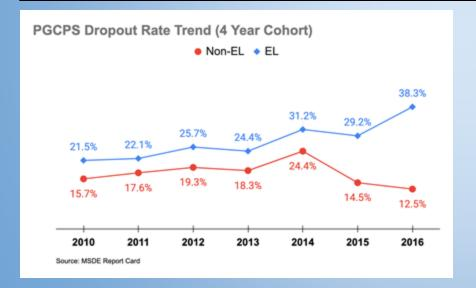
Schoolwide **focus on growth** using multiple data sources. *e.g. IXL and Reading Plus during advisory but monitored by math and ELA dept.*

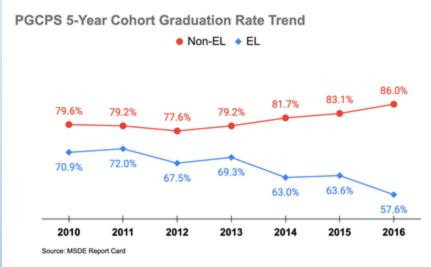
Partnerships with local schools for social work and teacher interns

Network-Based Professional Learning with Internationals for teachers, coaches and school leaders

The Creation of IHS at Langley Park → The Why

- **Graduation Rate:** Significant and growing gap between ELs vs. Non-ELs
- Increase in ELLs: High school enrollment increased 175% from 2005 to 2015
- Limited Alternatives: < 2% participation in HS speciality programs and career academies. Introduction of the International High Schools have raised this to ≅14% (Note: 21% of PGCPS HS students are ELs)





IHS at Langley Park Funding - School Design

\$3M Start-up Grant to support the opening of TWO schools (\$1.5M/school)

- 1:1 devices
- Travel and Materials: national school visits, conferences/workshops
- Starter grants to CBOs for wrap around services
- Staffing to support school design, PD, and school structures planning (see table below)

Grant funded staffing/school	Year 0	Year 1	Year 2	Year 3
School Design Leader/Principal	1			
School Design Manager	0.5	0.5	0.5	0.5
Mastery Specialist		0.5	0.5	0.5
Technology Integration Specialist		0.5	0.5	0.5
Instructional Coach		0.5	0.5	0.5
Community Schools Manager (Casa)	0.5	0.25	0.25	0.1
FTE subtotal	2	2.25	2.25	2.1

Key Structures Developed and Supported During Start-up Years

- Policy waivers and alternative processes (course codes, curriculum scope and sequence, grading policy)
- Initial design of skill-based grading platform
- Teacher and student recruitment processes
- Mastery Camp (credit recovery structures)

Instructional/PD Structures

- Shared skill rubrics
- Curriculum Maps
- Unit Planning Templates
- Curriculum Development
 Expectations & Feedback Processes
- Teacher teaming structures

IHS at Langley Park Funding - Scaling Up Operations

	SY 15 - 16	SY 16-17	SY 17 - 18	SY 18 - 19
School-Based Budget	Year 1	Year 2	Year 3	Year 4
Operating Budget	1,302,764	2,212,837	3,830,371	4,903,255
# of students served	100	200	300	400
Staffing Detail				
Administrators	1	2	2	2
Teachers	6	12	19	25
Counselors	0.5	1	2	2
Social Workers/ Case Workers	1	2	3	3
Other Support Staff	1	1	2	3
Instructional Coach				0.5
FTE Total	9.5	18	28	35.5

Enrollment Criteria

ADMISSIONS INTO THE INTERNATIONAL HIGH SCHOOLS

Every year the International High Schools will add 100 9th grade students to the school's student body. Up to 85% of these spaces will be filled by students that are selected via a lottery system. At least 15% of the new spaces every year will be reserved for newcomers (ESOL students new to PGCPS) that enroll after the lottery deadline.

Eligibility

Students applying to the lottery must meet the following criteria:

- Currently in 8th grade
- Residing in Prince George's County
- Classified as ESOL student
- 16 years or younger (as of the first day of the coming school year)

Newcomer students enrolling after the lottery must meet the following criteria:

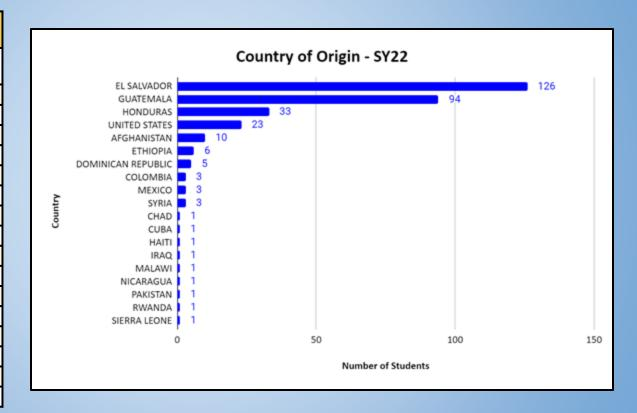
- ESOL student enrolling in a PGCPS school for the first time.
- 16 years or younger (as of the first day of the coming school year) for 9th grade enrollment, 10th grade transfers can be 17 on the first day of school.

Students who wish to transfer during the school year must meet the following conditions:

- 12th grade students may not transfer into an IHS school
- 10th grade transfer students must be 17 or under on their first day of 10th grade
- 11th grade transfer students must be 18 or under on their first day of 11th grade
- All transfer students must be ESOL or recently exited
- Complete a formal interview with the school principal and/or designee

Demographic Data

Native Language	# of Students
Grand Total	329
Spanish	294
Dari	8
Amharic	6
Arabic	5
Mam	3
French	2
Pashto	2
English	1
Haitian Creole	1
Ibo	1
Kinyarwanda	1
Mandinka	1
Swahili	1
Tigrinya	1
Urdu	1
Vietnamese	1



Implementation Challenges + Solutions

Scoring System

- First Mastery-Based Scoring System in PGCPS
- Google Sheets → PowerSchool Learning → SchoolMax

Space

- \circ 2015 2017 \rightarrow Housed in Temps
- o 2017 Today → Share a small building
- Limited facilities

Student Needs vs. Outside Expectations

- Student population is transient
- Students arriving during school year begin their high school career behind
- Older students face pull of work
- Increase in SLIFE students



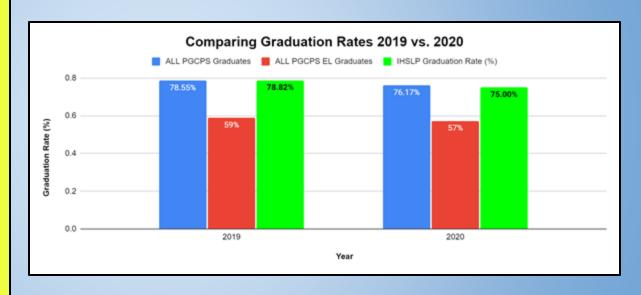
Student Achievement Data

90 % of seniors will apply to Prince George's Community College

Posse Award Winning Student

Scholarships are being awarded to students based on:

- Academics
- First Generation College Bound

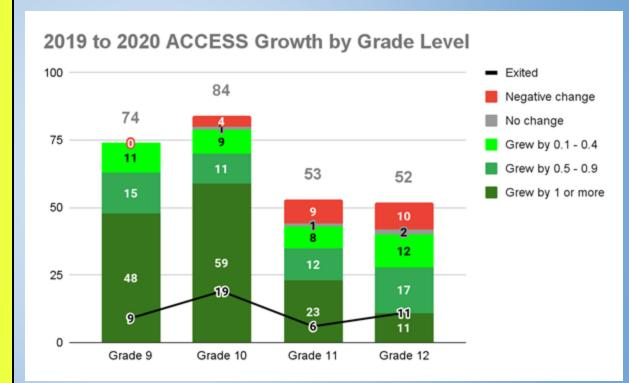


Student Achievement Data

Overall Annual Composite Growth

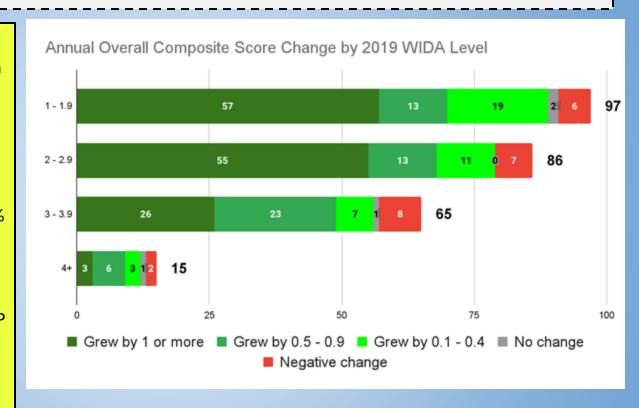
	(+) growth	>=0.5 Growth
9th	100%	85%
10th	94%	83%
11th	81%	66%
12th	77%	53%

- The school began to focus on reading comprehension with a small pilot of Reading Plus in 2017. By SY19-20 this had grown to be a schoolwide focus



Student Achievement Data

- From 2019 to 2020 a substantial portion (between 72 - 79%) of WIDA Levels 1 -3 grew their overall composite score by 0.5 or more
- For students who had 2019
 ACCESS scores of 4 4.5, 80%
 showed positive growth.
- In 2020, IHSLP had a total of 29 R-ELLs (28 of which exited EL services during their IHSLP tenure) an additional 45 students exited in spring 2020.



Questions

Dr. Eunice Humphrey

Eunice.Humphrey@pgcps.org

301.702.3910