Advancing Population Health: The Role of Schools

Cheryl De Pinto, M.D., M.P.H., F.A.A.P.

School Health Interdisciplinary Program

Maryland State School Health Council Pre-Conference Session

August 6, 2019





Table of Contents:

- 1. Define Population Health (vs Public Health)
- 2. Overview of Maryland Population Health Context
- 3. Key Elements in a Population Heath Framework



What is Population Health vs Public Health?



"Public health is what we, as a society, do collectively to assure the conditions in which (all) people can be healthy."

-Institute of Medicine (1988), Future of Public Health



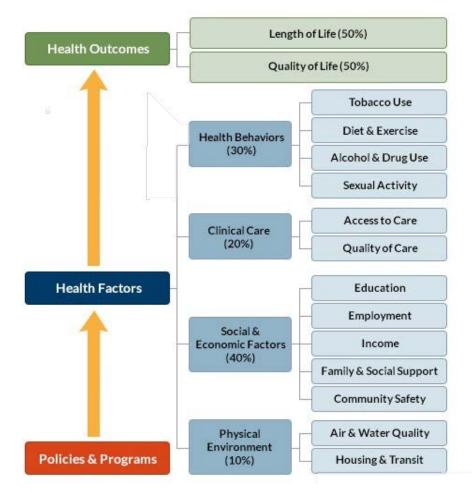
Population Health

Population health is **both**:

- The health outcomes of a group of individuals (health outcomes)
- <u>and</u> the distribution of such outcomes within the group

Improving population health requires both:

• Clinical management of individuals in the group, and addressing underlying determinants of health status across the group





Overview of Maryland Population Health Context



Overview of Maryland Population Health Context

Office of Population Health Improvement (OPHI) Overview



OPHI Overview

Mission

To transform public health through stewardship of **data**, **partnerships**, **and funding initiatives** to develop innovative health policy and improve the health infrastructure of Maryland.

Health Care Transformation

Population Health Quality Measurement, Health Equity & Social Determinants, Community Health Workers

Workforce Development for Healthcare Professionals

Maryland and State Loan Assistance Repayment Program, J-1 Visa Waiver, Preceptor Tax Credit, National Health Service Corps

Primary Care Improvement

Health Professional Shortage Area designations (Primary Care/Dental/Mental Health, MUA/P

Rural Health Improvement

Maryland's Rural Health Plan, Mid-Shore Rural Collaborative

Local Health

Core Funding, Local Health Improvement Coalitions

Quality Improvement

Public Health Accreditation, Public Health Services Training Needs

School Health

Naloxone/Opioids and SUD, Disaster Preparedness, Immunization, School Telehealth, Health Services, Guidelines, TA & professional development

Substance Abuse/Use Prevention

Underage binge drinking, opioid misuse, strategic prevention framework, local planning

State Health Improvement Process/Plan (SHIP)

MDH Dashboard for 39 population health measures by jurisdiction

Public Health Workforce Development

TRAIN, PHWINS

Community Health Worker Certification

Training; Advisory Board, Regulations,



Million Budget



39

Measures For

State Health Improvement Process



24

Staff Positions



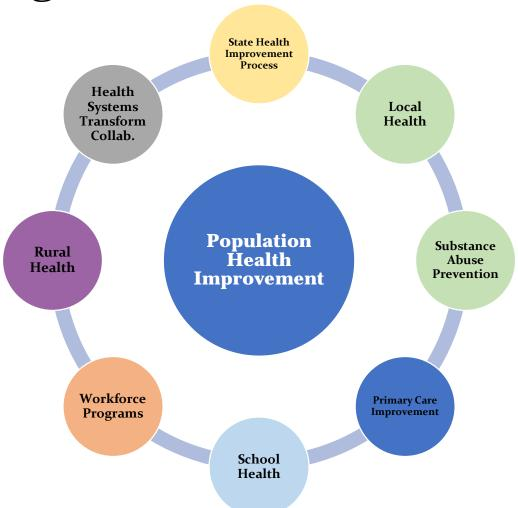
24

Core Funding For **Local Health Departments**



Office of Population Health Improvement Programs and

Strategies



Strategies

- ✓ Surveillance
- **✓** Communication
- ✓ Partnerships
- ✓ Local engagement
- ✓ Innovation
- ✓ Health care system investments



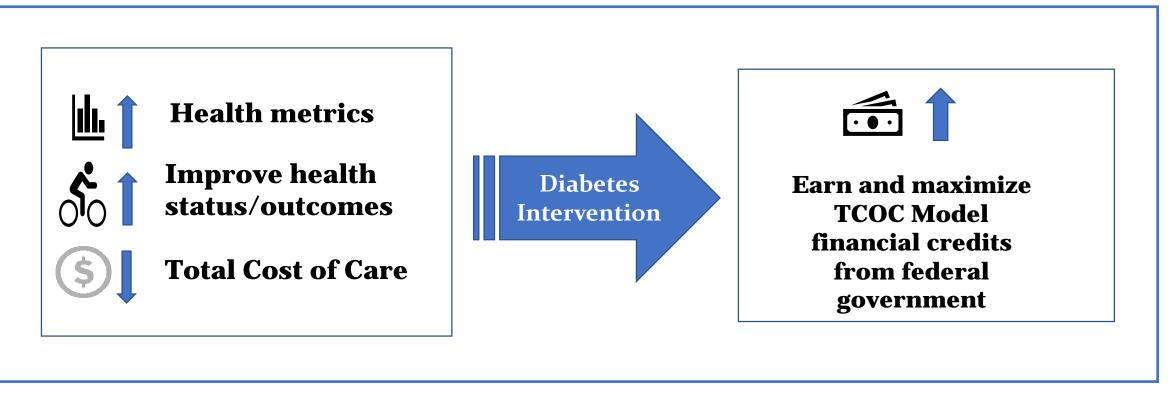
Overview of Maryland Population Health Context

Population Health Framework



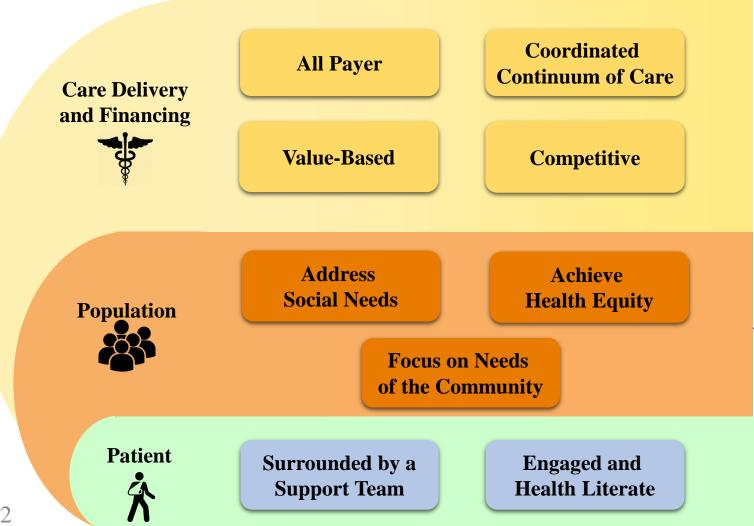
Objective

Improving Health Status while Reducing Total Cost of Care





Vision for Maryland Health System

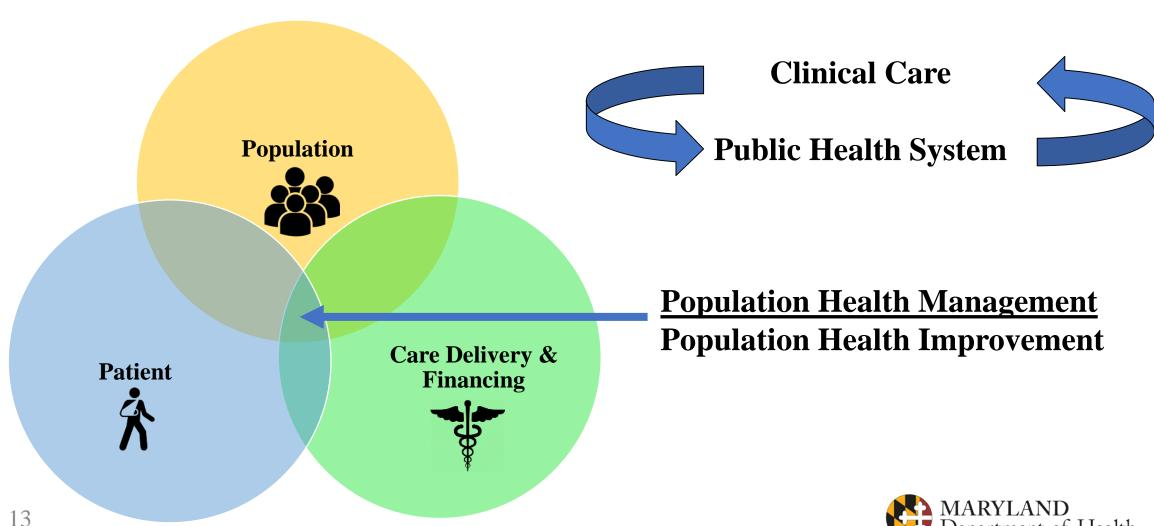


Opportunities for Schools

Current push for growth and innovation



Planning and Transformation





Key Elements of Population Health



Key Elements of Population Health Improvement

1. Health Outcomes

Data collection and prioritization of measures inform the processes and data collection for identifying health determinants and disparities/inequities.

Population Health Improvement



Key Elements of Population Health Improvement

1. Health Outcomes

Data collection and prioritization of measures inform the processes and data collection for identifying health determinants and disparities/inequities.

2. Patterns of Health Determinants

Social determinants of health and factors related to education success should be identified and evaluated to inform development of interventions.

Population Health Improvement



Key Elements of Population Health Improvement

1. Health Outcomes

Data collection and prioritization of measures inform the processes and data collection for identifying health determinants and disparities/inequities.

2. Patterns of Health Determinants

Social determinants of health and factors related to education success should be identified and evaluated to inform development of interventions.

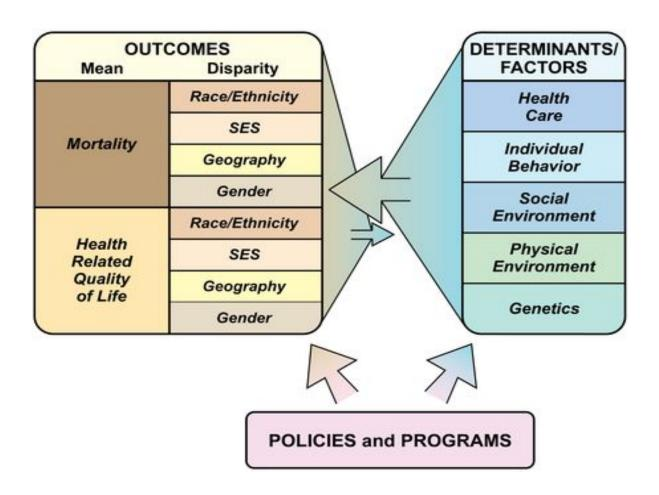
3. Policies and Interventions

Deployment of evidencebased programs and strategies to address identifies health determinant disparities.

Population Health Improvement



Key Elements of Population Health





Key Elements of Population Health

School Health in a Population Health Framework



WHOLE SCHOOL, WHOLE COMMUNITY, WHOLE CHILD

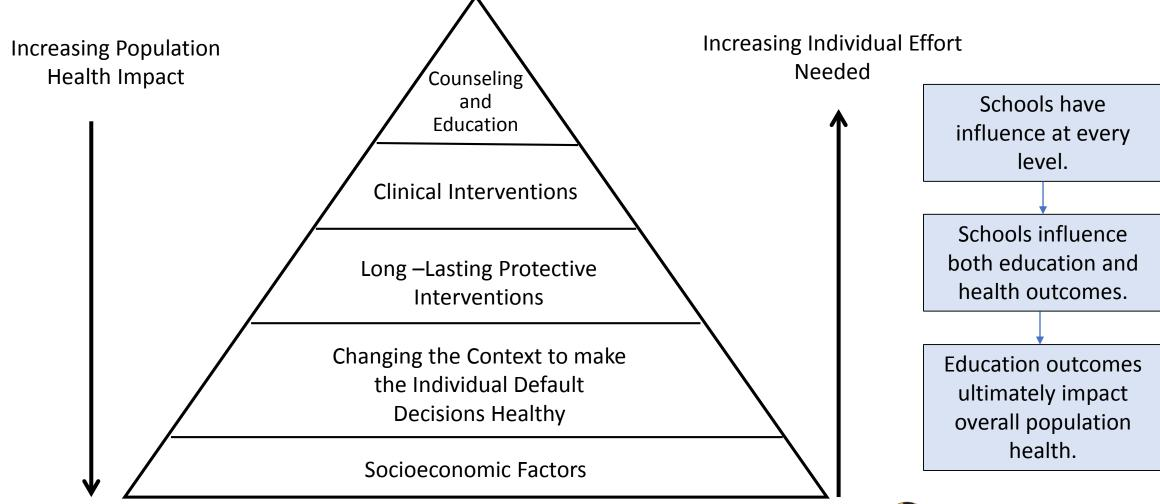
A Collaborative Approach to Learning and Health

- ✓ 10 components
- ✓ Reflects the integration of health and education roles/goals
- ✓ Strong public health/population health foundation
- ✓ Supported and collaborates with the community
- ✓ Both health and education goals supported by policy, process and practice



Department of Health

Health Impact Pyramid (5-Tiers)



Key Element of Population Health

1. Health Outcomes



National Survey

According to the National Survey of Children's Health (2017), children with special health care needs (CSHCN):

- 28 percent of households had one or more CSHCN
- Approximately 19 percent of children had one or more special health care need
- Prevalence of chronic conditions nearly doubled between five and six years of age
- Children of lower socioeconomic status had more chronic conditions
- 10 percent of CSHCN missed 11 or more days of school vs. 2 percent for those without a health condition



School Health Data

Chronic Conditions and Special Health and Support Services: Maryland, SY17-18

Top 4 Diagnoses*	Number ⁺	Nursing Interventions	Number ⁺
Asthma	87,179	Individual Health Plan	15,938
Anaphylaxis	58,295	Emergency Care Plan	19,534
ADHD	46,620	IEP w/ Health Goal	4,130
Mental Health Diagnoses	32,637	504 Plan	11,339

^{*} DM is least prevalent of all specified diagnoses: 2,730

Total Public School Enrollment = 893,689 Source: MSDE/MDH Annual SHS Survey SY 2017-2018



⁺ Not all Jurisdictions reported

State Health Improvement Process (SHIP)





State Health Improvement Process (SHIP)

39 population health measures from 13 data sources

MDH:	BRFSS	Vital Stats	HSCRC	Infec. Disease	Medicaid	YRBS
State Police	Highway	CDC	DHR	Planning	Environment	Education

Physical activity		
Prim. Care Provider		
Adults Who Smoke		
Flu Vaccinations		
Adults not overweight		
Prenatal Care		
Cancer Mortality		
Drug-Induced Mort		
Heart disease Mort		
Fall-Related Mort		

Suicide Rate		
SUIDs Mort		
Teen Birth Rate		
Infant Death Rate		
Life Expectancy		
Low Birth Weight		
ED Alzheimer's		
ED Addictions		
ED Asthma		
ED Dental		

ED Hypertension	
ED Mental Health	
ED Uninsured	
ED Diabetes	
Domestic Violence	
Pedestrian injury	
Children – Vaccines	
Child maltreatment	
Affordable Housing	
Children Lead Levels	

Chlamydia infection rate	
HIV incidence rate	
Children Lead Screening	
Children Dental Care	
Adolescents Checkup	
Kindergarten Readiness	
High School Graduation	
Adolescents Tobacco	
Adolescents Obesity	



Health Outcomes

Chronic Absenteeism

- Often due to health/mental health conditions
- Often recognized late
- Partnerships with community service providers is required
- LSHCs can facilitate this collaboration

POLICY STATEMENT Organizational Principles to Guide and Define the Child Health Care System and/or Improve the Health of all Children





The Link Between School Attendance and Good Health

Mandy A. Allison, MD, MSPH, FAAP,* Elliott Attisha, DO, FAAP,6 COUNCIL ON SCHOOL HEALTH

More than 6.5 million children in the United States, approximately 13% of all students, miss 15 or more days of school each year. The rates of chronic absenteeism vary between states, communities, and schools, with significant disparities based on income, race, and ethnicity. Chronic school absenteeism. starting as early as preschool and kindergarten, puts students at risk for poor school performance and school dropout, which in turn, put them at risk for unhealthy behaviors as adolescents and young adults as well as poor longterm health outcomes. Pediatricians and their colleagues caring for children family, practice, and population levels to promote school attendance and reduce chronic absenteeism and resulting health disparities. Although this policy statement is primarily focused on absenteeism related to students' physical and mental health, pediatricians may play a role in addressing absenteeism attributable to a wide range of factors through individual interactions with patients and their parents and through community, state-, and federal-level advocacy

STATEMENT OF THE PROBLEM

Chronic absenteeism broadly refers to missing too much school for any reason, including excused and unexcused absences as well as suspensions. The US Department of Education's Office of Civil Rights has used a definition of missing 15 or more days over the course of a school year.1 Most researchers and a growing number of states have defined chronic absenteeism as missing 10% (or around 18 days) of the entire school year. Some organizations suggest using 10%, because it promotes earlier identification of poor attendance throughout the school year. For example, identifying students who have missed just 2 days in the first month of school predicts chronic absence throughout the year2

Chronic absence is different than truancy. The definition of truancy also varies but usually refers to when a student willfully misses school, and the

*Department of Padjatrics, University of Colorado Anschutz Medica Campus, Adult and Child Consortium for Health Outcomes Research and Delivery Science. School of Medicine. University of Colorado, and Children's Hospital Colorado, Aurora, Colorado; and ^bDetroit Public

This document is copyrighted and is property of the American conflict of interest statements with the American Academy of Redictries. Any conflicts have been resolved through a process approved by the Board of Directors. The American Academy of Pediatrics has neither solicited nor accepted any commercial

Policy statements from the American Academy of Pediatrics benefit from expertise and resources of Eaisons and Internal (AAP) and Academy of Pediatrics may not reflect the views of the ligisons or th organizations or government agencies that they represen

The guidance in this statement does not indicate an exclusive cours of treatment or serve as a standard of medical care. Variations, taking into account individual elecumataness, may be appropriate.

All no lev statements from the American Academy of Redictric automatically expire 5 years after publication unless reaffirmed revised, or retired at or before that time.

Address correspondence to Mandy A Alison, F-mail: MandyAlisons

PEDIATRICS (ISSN Numbers: Print, 0031-4005; Online, 1098-4275)

Copyright © 2019 by the American Academy of Pediatrics

FINANCIAL DISCLOSURE: The outhors have indicated they have no financial relationships relevant to this article to disclose

POTENTIAL CONFUCT OF INTEREST: The authors have indicated they

To citiz Alison MA Attisha E AAP COUNCIL ON SCHOOL HEALTH. The Link Between School Attendance and Good Health Pediatrics 2019-145(2) e-20185648

FROM THE AMERICAN ACADEMY OF PEDIATRICS



High School Graduation: HP2020

Healthy People 2020 Leading Health Indicators:

Social Determinants

Overview

The concept of social determinants recognizes the critical role of home, school, workplace, neighborhood, and community in improving health. Social determinants are in part responsible for the unequal and avoidable differences in health status within and between communities, Individual and population health are affected by a range of personal, social, economic, and environmental factors. For example, people with a quality education, stable employment, safe homes and neighborhoods, and access to preventive services tend to be healthier throughout their lives.

Progress in Numbers*

√ Target met¹

Status	Leading Health Topic and Indicator: Social Determinants	Baseline (Year)	Most Recent (Year)	Target	Progress Toward Target ^s	Movement Away From Baseline
+	AH-5.1 Students awarded a high school diploma 4 years after starting 9th grade (percent)	74.9% (2007–08)	78.2% (2009–10)	82.4%	44.0%	_

Little or no detectable change²

Progress in Words

AH-5.1: Students awarded a high school diploma 4 years after starting 9th grade

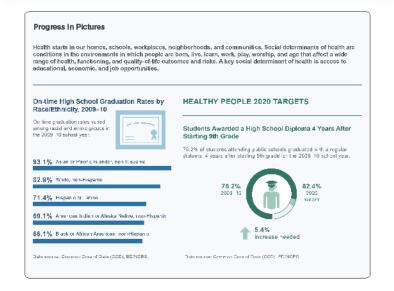
- The on-time graduation rate, measured as students awarded a high school diploma 4 years after starting 9th grade, has increased by about 4 percent, from 74.9 percent in 2007-2008 to 78.2 percent in 2009-2010, moving toward the Healthy People 2020 target of 82.4 percent.
- This objective has achieved more than two-fifths of the targeted change.

^{*} Discrepancies between healthypeople.gov and data in this report may exist due to the timing of data uploads. Data for the measures shown in this report are current as of May 2014.





Healthy People 2020 Leading Health Indicators: **Social Determinants**



NOTES (from page 1)

May 2014

- 1 Target met or exceeded wement is lowerd the target and is:
- Statistically significant when managers of variability are available." _ OR.

- variability are available²⁴—0.08 Workmark is showed best than 195K offine brighted change, when measures of variability are unevaliable²⁴—0.08 .

 Notinental is shown from bright part for explicitly from long-to-tem found best than 195K skitche lot to be offine the shown of the shown from the sign of the choice the same office than 195K skitche lot to be offine the shown of the shown from the shown fr

- For objectives moving toward their targets, progress is measured as the percent of targeter change achieved, quantified as follows:

For objectives moving away from their baselines (and, therefore, their targets), progress is measured as the magnitude of the percent change from baseline, guan

Magnitude of percent change | |Most recent value - Baseline value| ×100

change achieved or the magnitude of the percent change from baseline is assessed at the 0.05 level using a one-sided test. When measures of variability are unavailable, the percent of targetes change achieved and the percent change from beselve are assessed only for their magni-(e.g., < 10% or x 10%).

DATA SOURCES

AH-5.1 Common Core of Data (CCD), ED/NCES







Getting worse*

Health Outcomes and LSHCs

- Advocacy tool to a diversity of sectors
 - Data can facilitate info requests from state agencies and legislators
- Grant applications to fund LSHC initiatives
- Contribute to innovation in state programs
- Advance data collection and sharing (community and school level)

- ACTION:
 - Expand council membership
 - Identify resources to better assess needs and disparities



Key Elements of Population Health

2. Patterns of Health Determinants



Social Determinants of Health

Economic Stability	Neighborhood and Physical Environment	Education	Food	Community and Social Context	Health Care System
Employment	Housing	Literacy	Hunger	Social integration	Health coverage
Income Expenses	Transportation Safety	Language Early childhood education	Access to healthy options	Support systems	Provider availability
Debt Medical bills	Parks Playgrounds	Vocational training		Community engagement	Provider linguistic and cultural
Support	Walkability	Higher education		Discrimination	competency Quality of care

Source: Adapted from Kaiser Family Foundation https://kaiserfamilyfoundation.files.wordpress.com/2015/11/8802-figure-2.png (Accessed September 19, 2018)



Key Element: Patterns of Health Determinants

Community Health Needs Assessments



Community Health Needs Assessments

- Required for hospitals
- Children and youth data is used
- Varying types of participation
 - SBHC can be at the table when planning
- May allow more efficient use of funding
 - Can build on these assessments and use for SBHC application
 - Local decision making for SBHC site and service planning
- Assessments can be found on the MDH/OPHI web page under "Resources"





CHNAs and LSHCs

- Know the population health planning activities for children
- Get child health and school health a seat at the table
 - Advocacy opportunity (bring child/school health data)
 - Broaden participation from school health professionals
 - Process is sustainable as a mandated assessment
 - Allows consensus priority setting
- Conduct LSHC assessments (in collaboration with other local coalitions
 - New local opioid prevention plans will need to be implemented with LSHCs. TA on partnership will be provided
 - Some partners may bring funding
- Create unified approaches to implementation of solutions
- Create political will



Key Elements of Population Health

3. Policies and Interventions

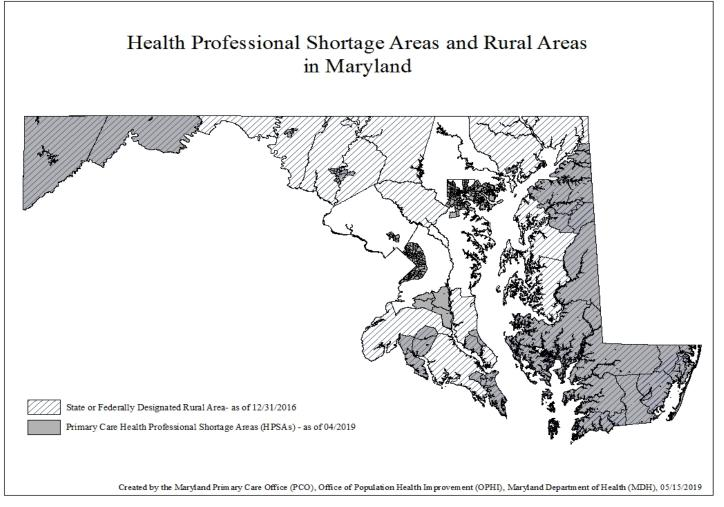


Key Element: Policies and Intervention

Access to Care



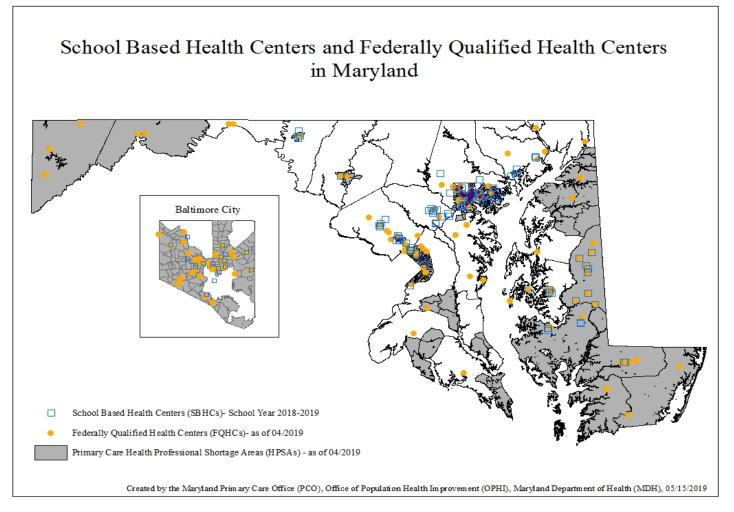
Primary Care Shortage Areas and Rural Areas







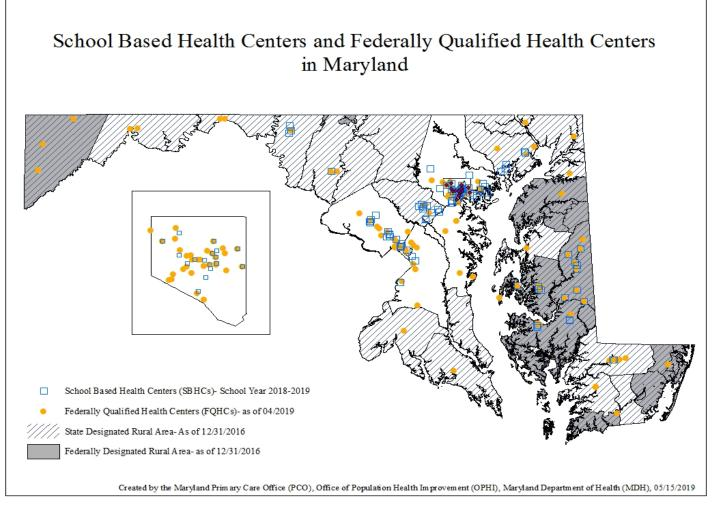
Primary Care Shortage Areas, SBHCs and FQHCs







Rural Areas, SBHCs and FQHCs

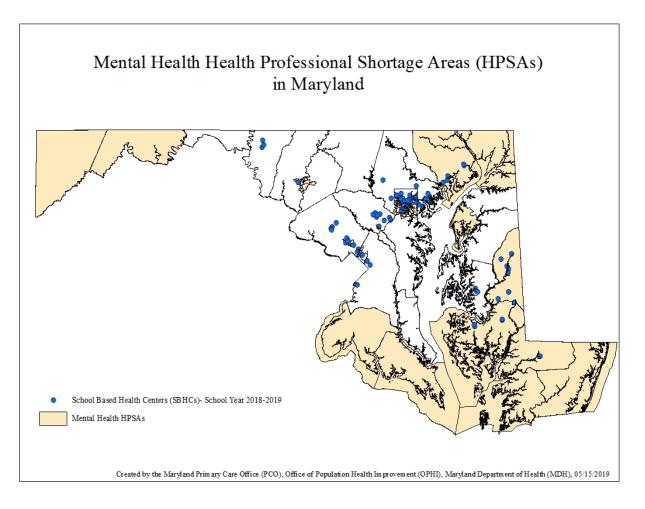


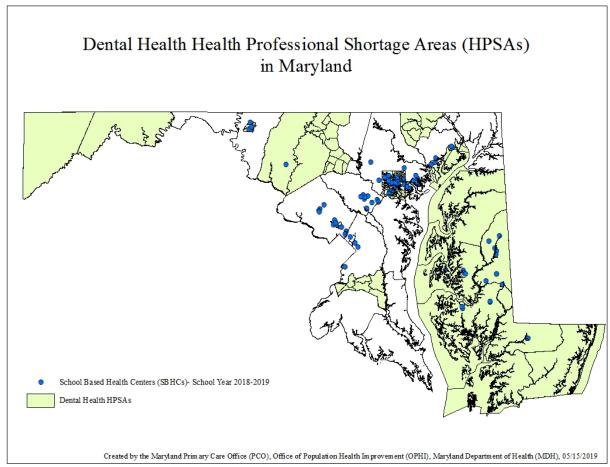




Access to Care

Mental Health and Dental Health







Key Element: Policies and Intervention

School Telehealth



School-Based Telehealth Services

- Seven centers in two jurisdictions
 - Acute primary care
 - Chronic disease/medication management
- Tele-mental health services
- Teletherapy
- Referrals
- New policy and guidelines under development
- Significant opportunity for innovation and growth





Key Element: Policies and Interventions

Screening, Brief Intervention and Referral to Treatment (SBIRT)



SBIRT

SBIRT

- Supported by funding from the Conrad N. Hilton Foundation
- Phase I:
 - Timeframe: three year grant
 - Target: adolescents
 - Setting: variety of organizations and clinical practice settings
 - Included 15 SBHCs across three Jurisdictions (28 percent of sites were public schools)
 - Community practices and clinics
 - University health centers
- Overarching goal:
 - Integrate SBIRT into clinic operations to achieve universal SBIRT screening

 MARYLAND Department of Health

SBIRT

Results

- Full implementation in 33 sites
- 19,435 youth screened over three years
 - 4,585 screened in SBHCs (655 percent of goal)

	% Positive Screens	% BI	%RT
Large Jurisdiction:	16	96	1
Eastern Rural Jurisdiction:	14	82	1
Western Rural Jurisdiction:	4	100	3
Large Jurisdiction:	16	96	1

Source: Center for School Mental Health. Report to the Hilton Foundation (2018)



SBIRT

- Phase I results: positive and enabled securing Phase II funding
- Phase II:
 - Timeframe: two year grant
 - Target: adolescents
 - Setting: public schools
 - 10 additional SBHCs
 - Three school health services programs (nurses and/or school counselors)
 - Overarching goal:
 - Expand and innovate application of SBIRT process into school health services programs
 - Collaborate with current SBIRT processes is needed



Key Element: Policies and Interventions

Community Schools



Senate Bill 1030

SB1030: The Blueprint for Maryland's Future (2019)

- Enhanced supports and services for students with disabilities
- School based resources, supports and services for children living in communities with great needs (e.g., access to care)
- Wraparound vision and dental services
- Establishment or expansion of school-based health centers
- Each eligible school shall provide full-time coverage by at least one professional healthcare practitioner (MD, PA, or RN) incl. SBHC
- Professional development program including assessments of learning challenges and methods to meet the needs of students with disabilities, IEPs and 504 Plans

Policies and Programs and LSHCs

- Expand Council "footprint" in the community
- Be part of the "Blueprint" community school implementation process
- Be aware of the innovative programs in the community and emerging best practice
- Promote evidence-based practice implementation
 - SBIRT in schools
 - School Nurses
- Evaluate programs and maintain a "business case"
- Align priorities with current/established/mandated activities



Summary

- Data on health outcomes (and other data), addressing the determinants of health, and development of policies and interventions are foundational principles for LSHCs to incorporate into local planning efforts.
- There are many opportunities for schools and LSHCs within these three key elements of population health.
- LSHCs can not do the work of improving health and wellness of school age children alone; reach out to other population health.



Questions?



Contact Information:

Cheryl Duncan De Pinto, M.D., M.P. H., F.A.A.P

cheryl.depinto@maryland.gov

410-767-5595

